

CME-CPMCB453215K-SERIES

Features

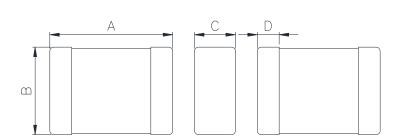
- ► Halogen-Free / RoHS compliant.
- ► Small size chips generate high impedance
- ► Monolithic structure for high reliability
- ▶ Excellent solderability and high heat resistance for either flow or reflow soldering
- ► The PMCB series can be used on particularly high current circuits due to its extremely low DC resistance.

 It can meet the power line to a maximum of DC-10A



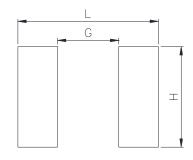
► Mother board, Tablet PC, Notebook, Desktop computers and peripheral equipment / DSC, DVC, LCD TV, Set top box / Digital communication equipment / Various automotive electronics / Various power line of electronic equipment

Dimension (Unit:mm)



Α	В	С	D
4.5±0.2	3.2±0.2	1.5±0.2	0.6~1.0

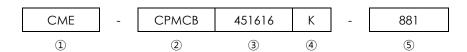
Land Pattern (Unit:mm)



L	G	Н
5.90	2.57	4.22

- You can also contact us by e-mail: coilmaster@coilmaster.com
- All specifications are subject to change without notice.
- Update date: 2023.03.29

Regulation of part number



- 1 CoilMaster's initial
- (2) Product Series Name
- 3 Core Size (unit:mm)
- 4 Material Code
- (5) Normal Impedance (600:60 ohm)

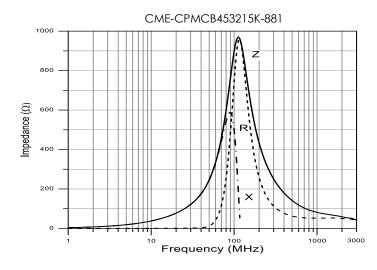
Specifications

Part Number	Impedance (ohm) ±25%	DCR(ohm) Max.	Rated Current (A)Max.
CME-CPMCB453215K-881	880	0.025	4.00

- Test Condition: 100 MHz, 500 mV
- Rated Current: the DC current value having temperature increased 40 °c after thru DC current 2 hours at ambient temperature.
- Storage Temperature Range: -40°c ~ +85°c
- Operating Temperature Range: -55°c ~ +125°c

Note 1 : Circuit design, component placement, PCB trace size and thickness, airflow and other cooling. Provision all affect the part Temperature. Part temperature should be verified in the end application.

Electrical characteristics

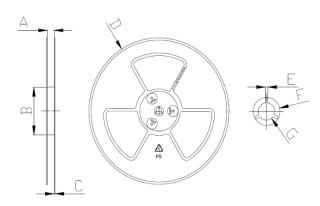


- You can also contact us by e-mail: coilmaster@coilmaster.com
- All specifications are subject to change without notice.
- Update date: 2023.03.29

Packaging

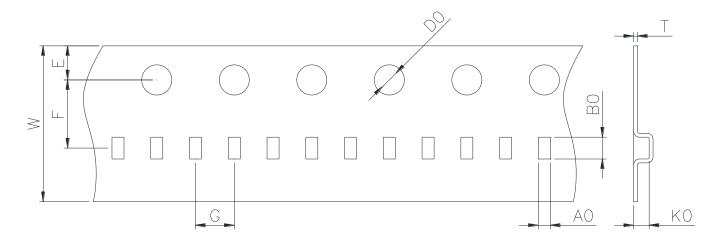
(1) Package quantity: 1,000 (pcs/reel)

(2) Reel Dimensions (unit:mm)



Α	В	С	D	Е	F	G
10.00	60.00	2.00	178.0	2.00	21.00	13.00
+1.50	+2.00	+0.50	+2.00	+0.50	+0.80	+0.80
-1.50	-2.00	-0.50	-2.00	-0.50	-0.80	-0.80

(3) Tape Dimensions



W	Α0	ВО	T	Е	F	G	D0	K0
8.00	3.60	4.90	0.30	1.75	3.50	4.00	1.50	2.05
+0.20	+0.10	+0.10	+0.05	+0.10	+0.05	+0.10	+0.10	+0.05
-0.20	-0.10	-0.10	-0.05	-0.10	-0.05	-0.10	-0.00	-0.05

Korea Sales Office (KOREA) China Sales Office (CHINA)

+82)31-904-1444

LA Sales Office (USA)

H.K Sales Office (HONGKONG) +852)2711-5551 +1)714-616-6989

Hungary Sales office (EUROPE)

+86)0758-683-1444

+36) 1-404-5832

• You can also contact us by e-mail : coilmaster@coilmaster.com

- All specifications are subject to change without notice.
- Update date: 2023.03.29