

# CME-PMCB453215K-SERIES

#### **Features**

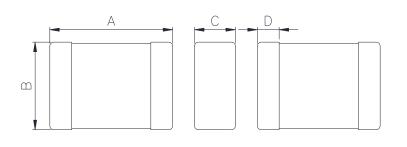
- ► Halogen-Free / RoHS compliant.
- ▶ Small size chips generate high impedance
- Monolithic structure for high reliability
- Excellent solderability and high heat resistance for either flow or reflow soldering
- The PMCB series can be used on particularly high current circuits due to its extremely low DC resistance. It can meet the power line to a maximum of DC-10A

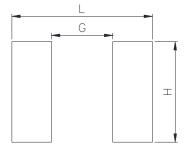
#### **Applications**

Mother board, Tablet PC, Notebook, Desktop computers and peripheral equipment / DSC, DVC, LCD TV, Set top box / Digital communication equipment / Various automotive electronics / Various power line of electronic equipment

# Dimension (Unit:mm)

# Land Pattern (Unit:mm)





А	В	С	D	
4.5±0.2	3.2±0.2	1.5±0.2	0.6~1.0	


L	G	Н
5.90	2.57	4.22

• You can also contact us by e-mail : coilmaster@coilmaster.com

All specifications are subject to change without notice.



## **Regulation of part number**



- 1) CoilMaster's initial
- Product Series Name
- ③ Core Size (unit:mm)
- ④ Material Code
- (5) Normal Impedance (600 : 60 ohm)

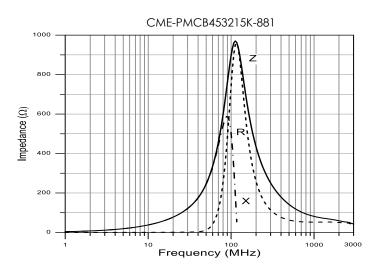
#### **Specifications**

Part Number	Impedance (ohm) ±25%	DCR(ohm) Max.	Rated Current (A)Max.
CME-PMCB453215K-881	880	0.025	4.00

- Test Condition : 100 MHz, 500 mV
- Rated Current : the DC current value having temperature increased 40 °c after thru DC current 2 hours at ambient temperature.
- Storage Temperature Range : -40°c ~ +85 °c
- Operating Temperature Range : -55°c ~ +125°c

Note 1 : Circuit design, component placement, PCB trace size and thickness, airflow and other cooling. Provision all affect the part Temperature. Part temperature should be verified in the end application.

## **Electrical characteristics**



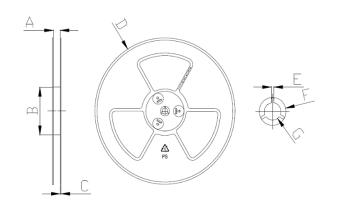
- You can also contact us by e-mail : coilmaster@coilmaster.com
- All specifications are subject to change without notice.

• Update date : 2023.03.29

# Packaging

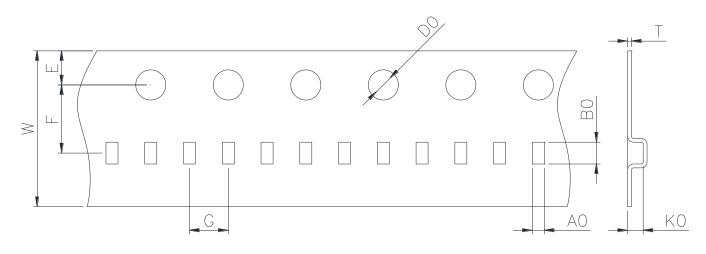
(1) Package quantity : 1,000 (pcs/reel)

# (2) Reel Dimensions (unit:mm)



А	В	С	D	E	F	G
10.00	60.00	2.00	178.0	2.00	21.00	13.00
+1.50	+2.00	+0.50	+2.00	+0.50	+0.80	+0.80
-1.50	-2.00	-0.50	-2.00	-0.50	-0.80	-0.80

## (3) Tape Dimensions



W	A0	BO	Т	E	F	G	D0	КО
8.00	3.60	4.90	0.30	1.75	3.50	4.00	1.50	2.05
+0.20	+0.10	+0.10	+0.05	+0.10	+0.05	+0.10	+0.10	+0.05
-0.20	-0.10	-0.10	-0.05	-0.10	-0.05	-0.10	-0.00	-0.05

Korea Sales Office (KOREA) China Sales Office (CHINA) Hungary Sales office (EUROPE)

+82)31-904-1444 +86)0758-683-1444 +36)1-404-5832 H.K Sales Office (HONGKONG) +852)2711-5551 LA Sales Office (USA) +1)714-616-6989

## • You can also contact us by e-mail : coilmaster@coilmaster.com

• All specifications are subject to change without notice.

• Update date : 2023.03.29